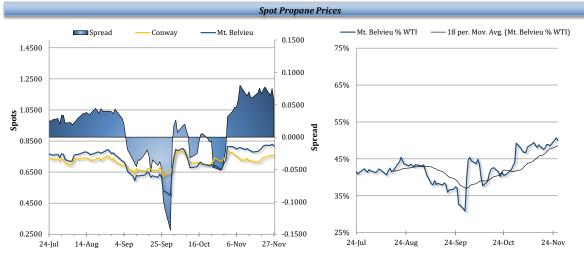
Hedge Solutions

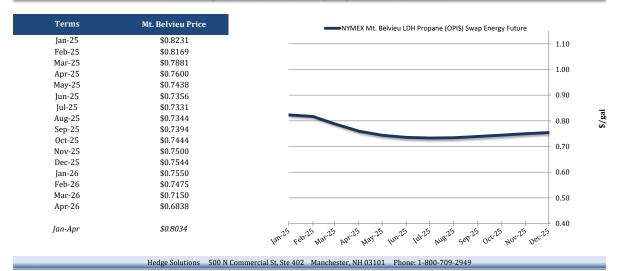
The information provided in this market update is general market commentary provided solely for educational and informational purposes. The information was obtained from sources believed to be reliable, but we do not guarantee its accuracy. No statement within the update should be construed as a recommendation, solicitation or offer to buy or sell any futures or options on futures or to otherwise provide investment advice. Any use of the information provided in this update is at your own risk.

News Items

There were no OPIS assessments on Friday. NYMEX WTI crude futures shed one percent in a thinly-traded session following the Thanksgiving Day holiday on Thursday. This morning, WTI futures were up by 0.8% while Brent futures had lost 0.9%, causing the spread between the two oil price benchmarks to narrow. Trade in US and European equities was mixed, with European shares mostly lower following lackluster manufacturing PMI data, whereas US indexes were mostly higher following stronger than expected manufacturing and construction figures. The US dollar had rallied 0.9% higher, which is unsupportive for crude. Propane prices were falling today. Mt. Belvieu TET prices dropped 2.6% (2.13 cents) lower to 79.75c/g and non-TET prices fell even further, to 77.38c/g. Conway prices fell by 1.5% (1.13 cents) to 75.00c/g. NYMEX natural gas futures were down by 2.7% this morning. The latest 1-5 day GFS temperature outlook sees below-normal temperatures in both the Midwest and on the East Coast. The 6-10 day forecast sees above-normal temperatures in the Midwest and South, but near to below-normal temperatures in the Northeast. In the news, Saudi Aramco kept its December official selling price (OSP) for propane unchanged at \$635 per metric ton, and kept its butane OSP steady at \$630 per ton.

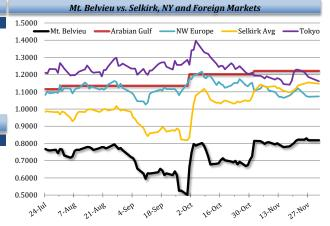


NYMEX Propane Non-LDH Mt. Belvieu (OPIS) Electronic Futures Chain



International Propane Prices				
Series	Date	Terms	Close (\$/gal)	
Propane FOB (AG)	11/28/2024	DEC24	\$1.2213	
Propane S. Arabia (AG)	11/28/2024	DEC24	\$1.2213	
Propane N Sea F (NWE)	11/29/2024	SPOT	\$1.5236	
Propane N Sea C (NWE)	11/29/2024	SPOT	\$1.0793	
Propane CIF (MED)	12/2/2024	SPOT	\$1.0622	
Propane Algeria (MED)	11/4/2024	NOV24	\$1.1443	

International Butane Prices				
Series	Date	Terms	Close (\$/gal)	
Butane S. Arabia (AG)	11/28/2024	DEC24	\$1.3745	
Butane FOB (NEW)	11/29/2024	SPOT	\$1.2827	
Butane CIF (MED)	12/2/2024	SPOT	\$1.0822	
Butane Algeria (MED)	11/4/2024	NOV24	\$1.3091	



U.S. Propane/Propylene Inventories Total Inventories (1,000bbl) **East Coast Gulf Coast** Midwest 11/15/2024 97,705 8,050 28,625 55,212 11/22/2024 96,694 8,067 27,498 55,635 Week Chg. -1.011 17 -1.127 423 87,839 8,973 24,945 48.574 5-yr Avg. vs. 5-yr Avg. 8,855 -906 2,553 7,061 10.1%-10.1% 10.2% 14.5% (1,000bbl Fractionat Inventori 11/15/2024 33,079 6,455 21,261 64,633 20,374 11/22/2024 64,514 6,492 34,119 80% % of Total 67% 74% 61% Week Chg -119 37 -887 1,040 Refiner and Blo er Net Pro uction (1,000b/d) 11/15/2024 2,702 1,657 11/22/2024 2,757 221 552 1,723 Week Chg. 55 -3 66 Other, U.S. (1,000b/d) Imp. Demd. Net Exp. Imports Exports 11/15/2024 740 2,056 124 2,180 11/22/2024 1,685 1,216 1,369

-840

-811

945

Week Chg.

